PREMIUM REAR RACK EXTENDER KIT

P/N 2882025



APPLICATION

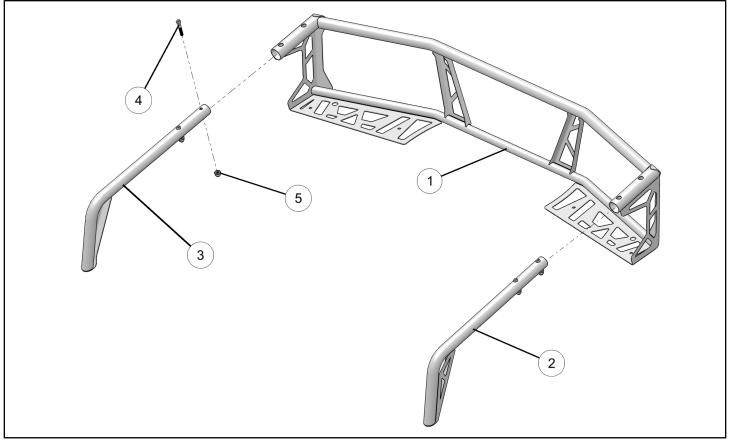
Verify accessory fitment at Polaris.com.

BEFORE YOU BEGIN

Read these instructions and check to be sure all parts and tools are accounted for. Please retain these installation instructions for future reference and parts ordering information.

KIT CONTENTS

This Kit includes:



REF	QTY	PART DESCRIPTION	PART NUMBER
1	1	Welded Rack, Extender, Rectangular	-
2	1	Welded Rack, Extender, Rear LH	-
3	1	Welded Rack, Extender, Rear RH	-
4	4	Button Head Cap Screw - M6 X 1 X40	-
5	4	Lock Nut - M6 Flange	-
	1	Instructions	9927750

TOOLS REQUIRED

- Safety Glasses
- Metric Socket Set

- Metric Wrench Set
- Torx Drivers

IMPORTANT

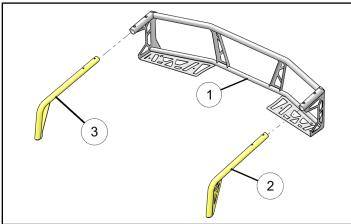
Your PREMIUM REAR RACK EXTENDER KIT is exclusively designed for your vehicle. Please read the installation instructions thoroughly before beginning. Installation is easier if the vehicle is clean and free of debris. For your safety, and to ensure a satisfactory installation, perform all installation steps correctly in the sequence shown.

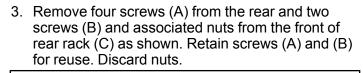
ASSEMBLY TIME

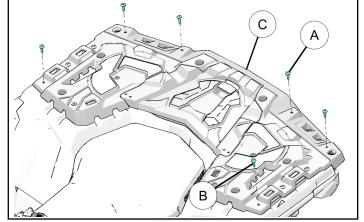
Approximately 15 minutes

INSTALLATION INSTRUCTIONS

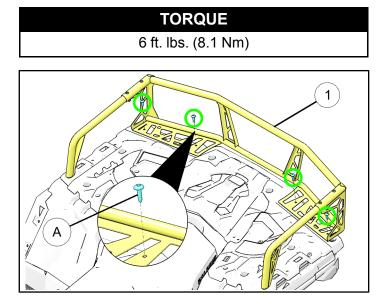
- 1. Shift vehicle transmission into "PARK". Turn key to "OFF" position and remove from vehicle.
- Install the rear rack extenders (LH 2 and RH 3) to the rectangular rack extender 1 using four screws 4 and nuts 5. Do not tighten screws at this time.

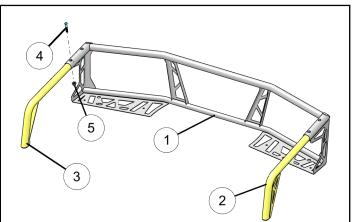






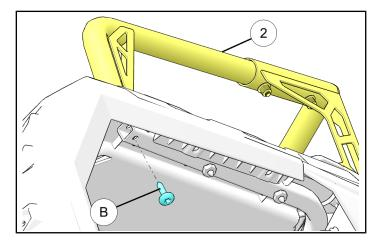
 Install rear rack extender assembly on rear rack as shown and install four screws (A) removed in Step 3 to the rectangular rear rack extender ①. Tighten fasteners to specification.





5. Reinstall two screws (B) removed in Step 3 onto the rear rack extenders (LH 2 and RH 3) from the bottom side of the vehicle as shown. Tighten fasteners to specification.

TORQUE 6 ft. lbs. (8.1 Nm)



6. Tighten screws ④ and nuts ⑤ at this time to below specification.

TORQUE

6 ft. lbs. (8.1 Nm)

COMPATIBILTY

Premium rear rack extender kit is compatible with Gun Mount Kit (PN 2882272), but will not work with Storage Box Kit (PN 2882026).